

### FLOOR PLAN



RESIDENCES

DUBAI HILLS ESTATE





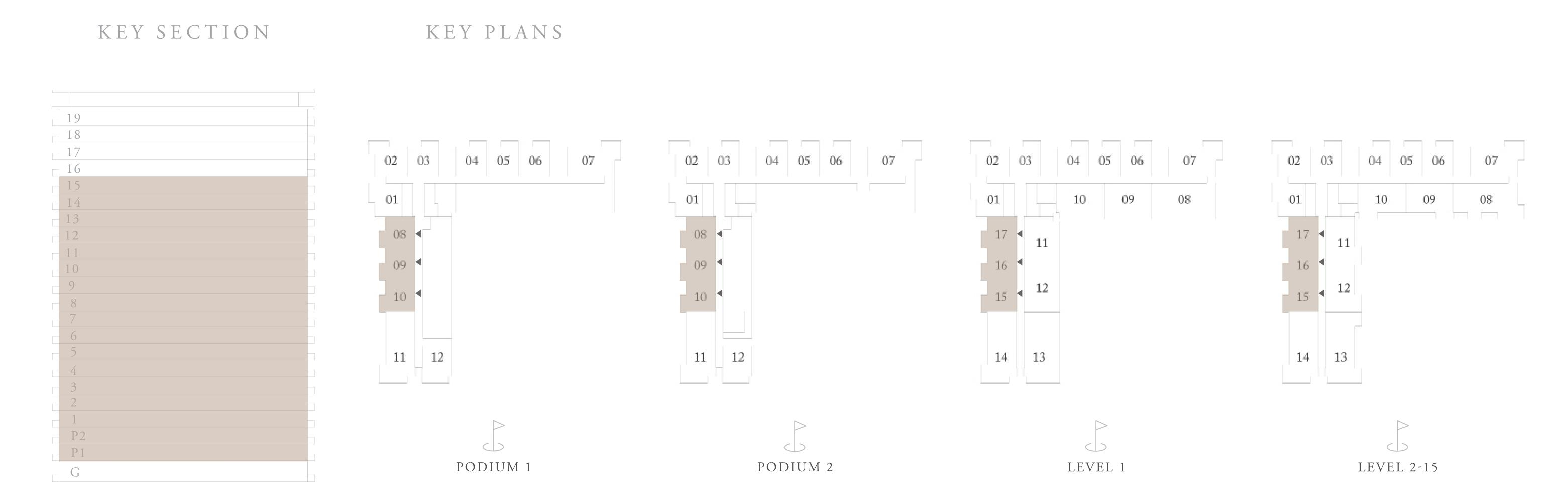
# BLOCK A 1 BEDROOM TYPE 1A

### UNITS

AP108, AP109, AP110, AP208, AP209, AP210, A115, A116, A117, A215, A216, A217, A315, A316, A317, A415, A416, A417, A515, A516, A517, A615, A616, A617, A715, A716, A717, A815, A816, A817, A915, A916, A917, A1015, A1016, A1017, A1115, A1116, A1117, 1215, A1216, A1217, A1315, A1316, A1317, A1415, A1416, A1417, A1515, A1516, A1517

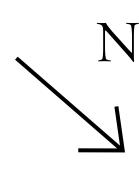
SUITE AREA	671.99 - 674.68 SQ.FT.	62.43 - 62.68 SQ.M.
BALCONY AREA	74.81 - 75.78 SQ.FT.	6.95 - 7.04 SQ.M.
TOTAL AREA	746.8 - 750.46 SQ.FT.	69.38 - 69.72 SQ.M.





FLOOR PLAN 1. All dimensions are in imperial and metric, and measured from finish to finish excluding construction tolerances. 2. All materials, dimensions, and drawings are approximate only. 3. Information is subject to change without notice, at developer's absolute discretion. 4. Actual area may vary from the stated area. 5. Drawings not to scale. 6. All images used are for illustrative purposes only and do not represent the actual size, features, specifications, fittings, and furnishings. 7. The developer reserves the right to make revisions / alterations, at it's absolute discretion, without any liability whatsoever.







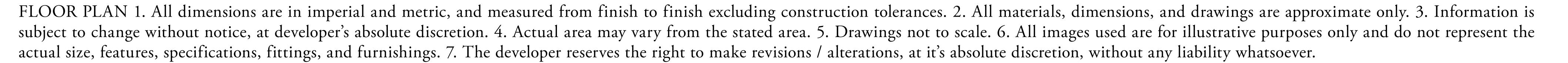
### BLOCK A 1 BEDROOM TYPE 1D

UNITS
AG01, AG02, AG03

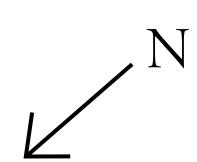
SUITE AREA	670.81 - 674.14 SQ.FT.	62.32 - 62.63 SQ.M.
BALCONY AREA	221.52 - 238.53 SQ.FT.	20.58 - 22.16 SQ.M.
TOTAL AREA	853.08 - 909.34 SQ.FT.	82.97 - 84.48 SQ.M.

KEY SECTION	KEY PLANS
19 18 17 16 15 14 13 12 11 10 9 8 7 6 5 4 3 2	01 < 02 < 03 < 04 05
1 P2 P1 G	GROUND











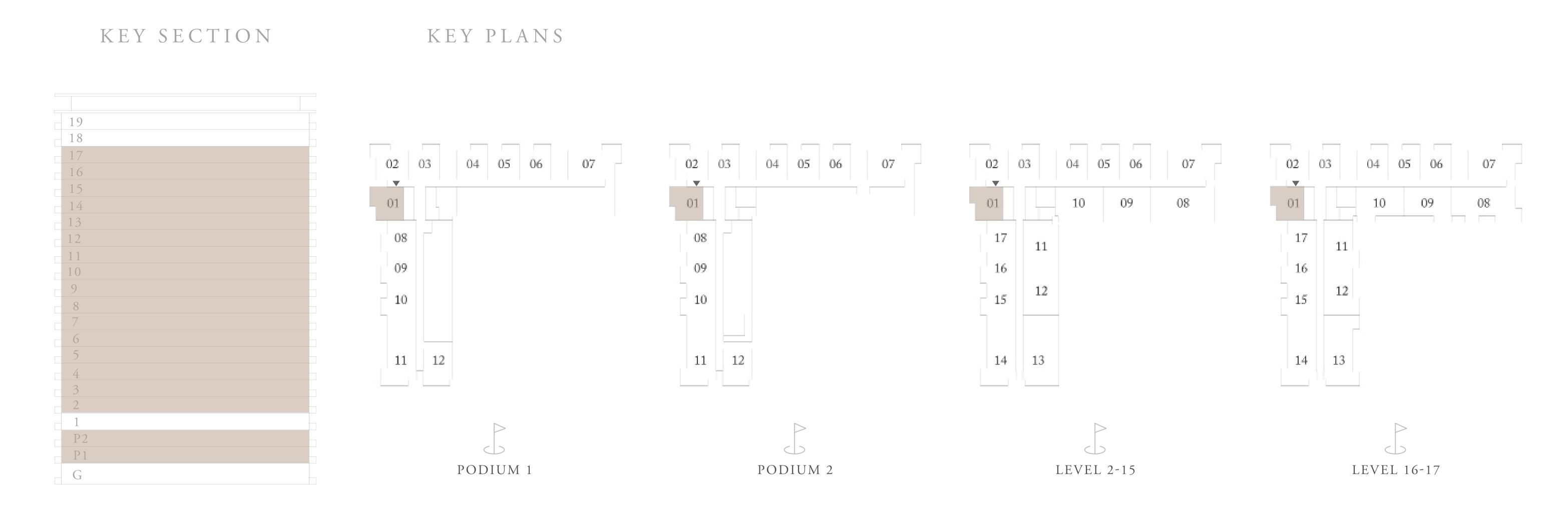
# BLOCK A 1 BEDROOM TYPE 2A

### UNITS

AP101, AP201, A201, A301, A401, A501, A601, A701, A801, A901, A1001, A1101, A1201, A1301, A1401, A1501, A1601, A1701

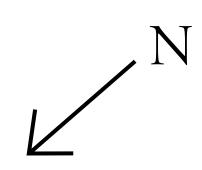
SUITE AREA	674.36 - 678.34 SQ.FT.	62.65 - 63.02 SQ.M.
BALCONY AREA	84.17 - 84.39 SQ.FT.	7.82 - 7.84 SQ.M.
TOTAL AREA	758.53 - 762.73 SQ.FT.	70.47 - 70.86 SQ.M.





FLOOR PLAN 1. All dimensions are in imperial and metric, and measured from finish to finish excluding construction tolerances. 2. All materials, dimensions, and drawings are approximate only. 3. Information is subject to change without notice, at developer's absolute discretion. 4. Actual area may vary from the stated area. 5. Drawings not to scale. 6. All images used are for illustrative purposes only and do not represent the actual size, features, specifications, fittings, and furnishings. 7. The developer reserves the right to make revisions / alterations, at it's absolute discretion, without any liability whatsoever.







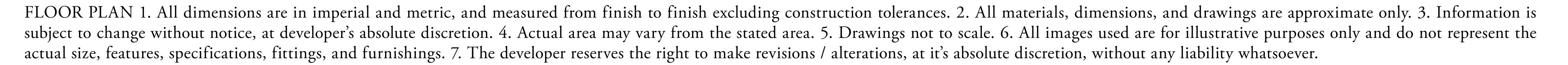
### BLOCK A 1 BEDROOM TYPE 2C

UNITS
A1801, A1901

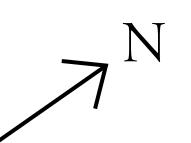
SUITE AREA	677.05 SQ.FT.	62.9 SQ.M.
BALCONY AREA	239.93 SQ.FT.	22.29 SQ.M.
TOTAL AREA	916.98 SQ.FT.	85.19 SQ.M.

# KEY SECTION KEY PLANS 19 18 17 16 15 14 13 12 11 10 9 8 8 7 6 5 4 3 2 1 P2 P1 G LEVEL 18-19











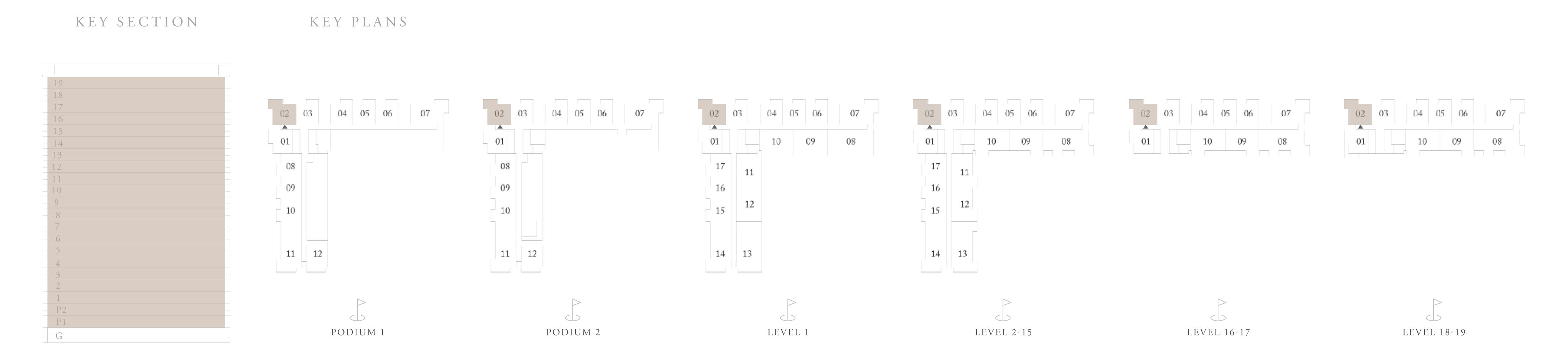
### BLOCK A 1 BEDROOM TYPE 3A

### UNITS

AP102, AP202, A102, A202, A302, A402, A502, A602, A702, A802, A902, A1002, A1102, A1202, A1302, A1402, A1502, A1602, A1702, A1802, A1902

SUITE AREA	670.7 - 672.21 SQ.FT.	62.31 - 62.45 SQ.M.
BALCONY AREA	116.14 SQ.FT.	10.79 SQ.M.
TOTAL AREA	786.84 - 788.35 SQ.FT.	73.1 - 73.24 SQ.M.





FLOOR PLAN 1. All dimensions are in imperial and metric, and measured from finish to finish excluding construction tolerances. 2. All materials, dimensions, and drawings are approximate only. 3. Information is subject to change without notice, at developer's absolute discretion. 4. Actual area may vary from the stated area. 5. Drawings not to scale. 6. All images used are for illustrative purposes only and do not represent the actual size, features, specifications, fittings, and furnishings. 7. The developer reserves the right to make revisions / alterations, at it's absolute discretion, without any liability whatsoever.



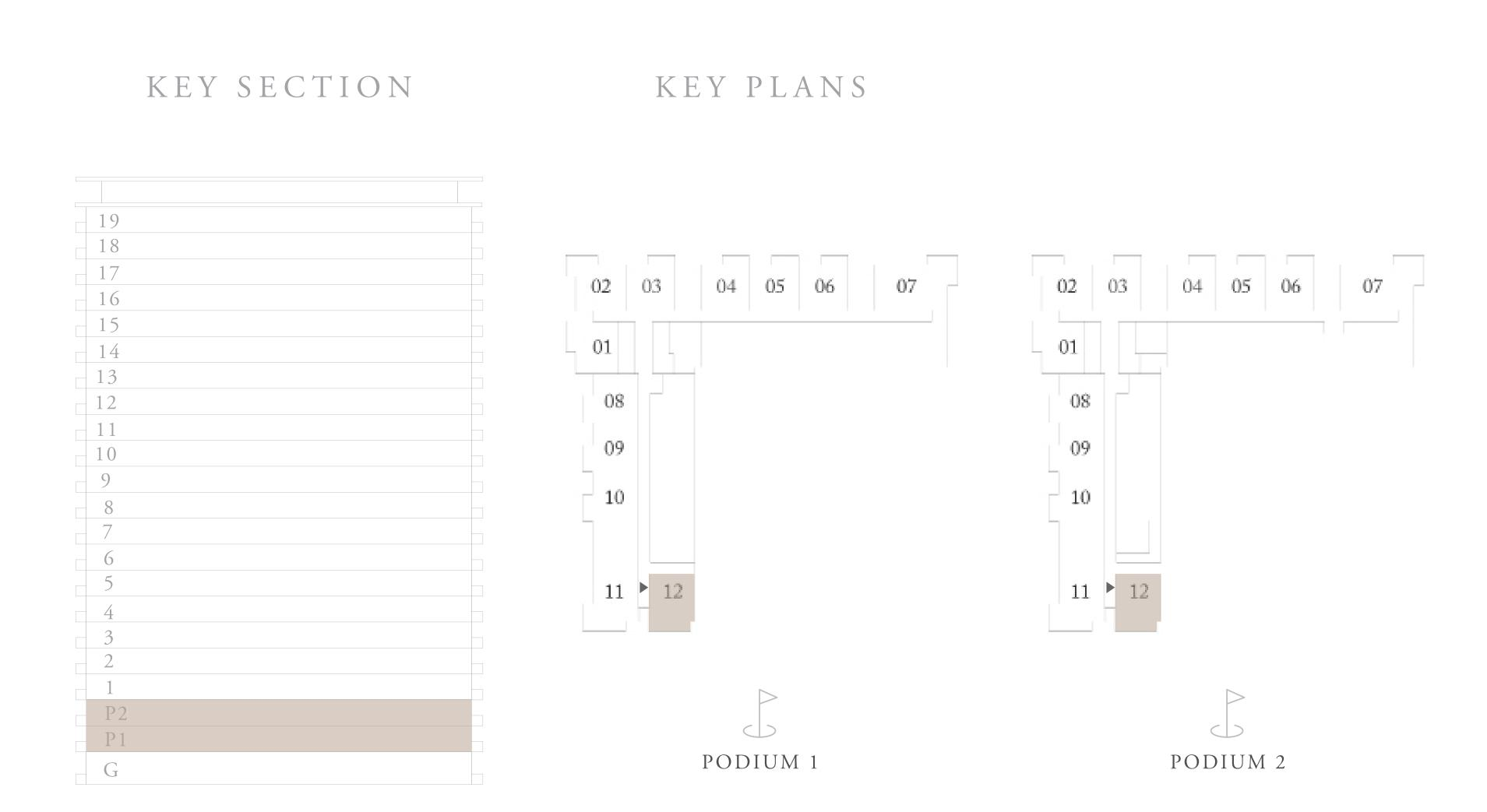




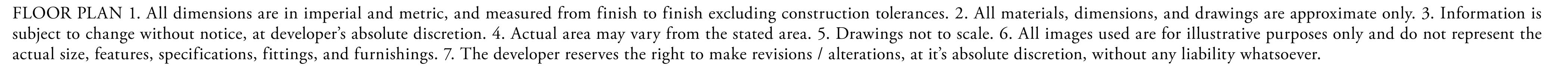
### BLOCK A 1 BEDROOM TYPE 4B

UNITS
AP112, AP212


SUITE AREA	619.03 SQ.FT.	57.51 SQ.M.
BALCONY AREA	117.54 SQ.FT.	10.92 SQ.M.
TOTAL AREA	736.57 SQ.FT.	68.43 SQ.M.













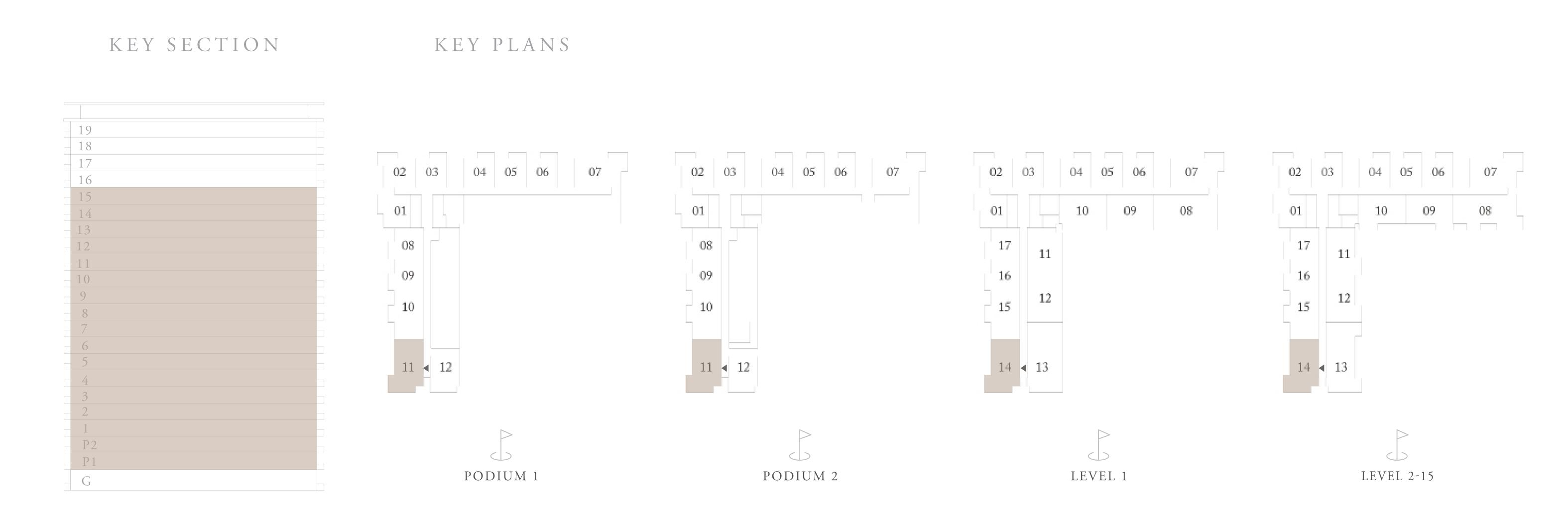
### BLOCK A 2 BEDROOM TYPE 1B

UNITS

AP111, AP211, A114, A214, A314, A414, A514, A614, A714, A814, A914, A1014, A1114, A1214, A1314, A1414, A1514,

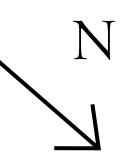
SUITE AREA	1,009.76 - 1,013.93 SQ.FT.	93.81 - 94.2 SQ.M.
BALCONY AREA	168.78 - 170.5 SQ.FT.	15.68 - 15.84 SQ.M.
TOTAL AREA	1,180.26 - 1,182.74 SQ.FT.	109.65 - 109.88 SQ.M.





FLOOR PLAN 1. All dimensions are in imperial and metric, and measured from finish to finish excluding construction tolerances. 2. All materials, dimensions, and drawings are approximate only. 3. Information is subject to change without notice, at developer's absolute discretion. 4. Actual area may vary from the stated area. 5. Drawings not to scale. 6. All images used are for illustrative purposes only and do not represent the actual size, features, specifications, fittings, and furnishings. 7. The developer reserves the right to make revisions / alterations, at it's absolute discretion, without any liability whatsoever.



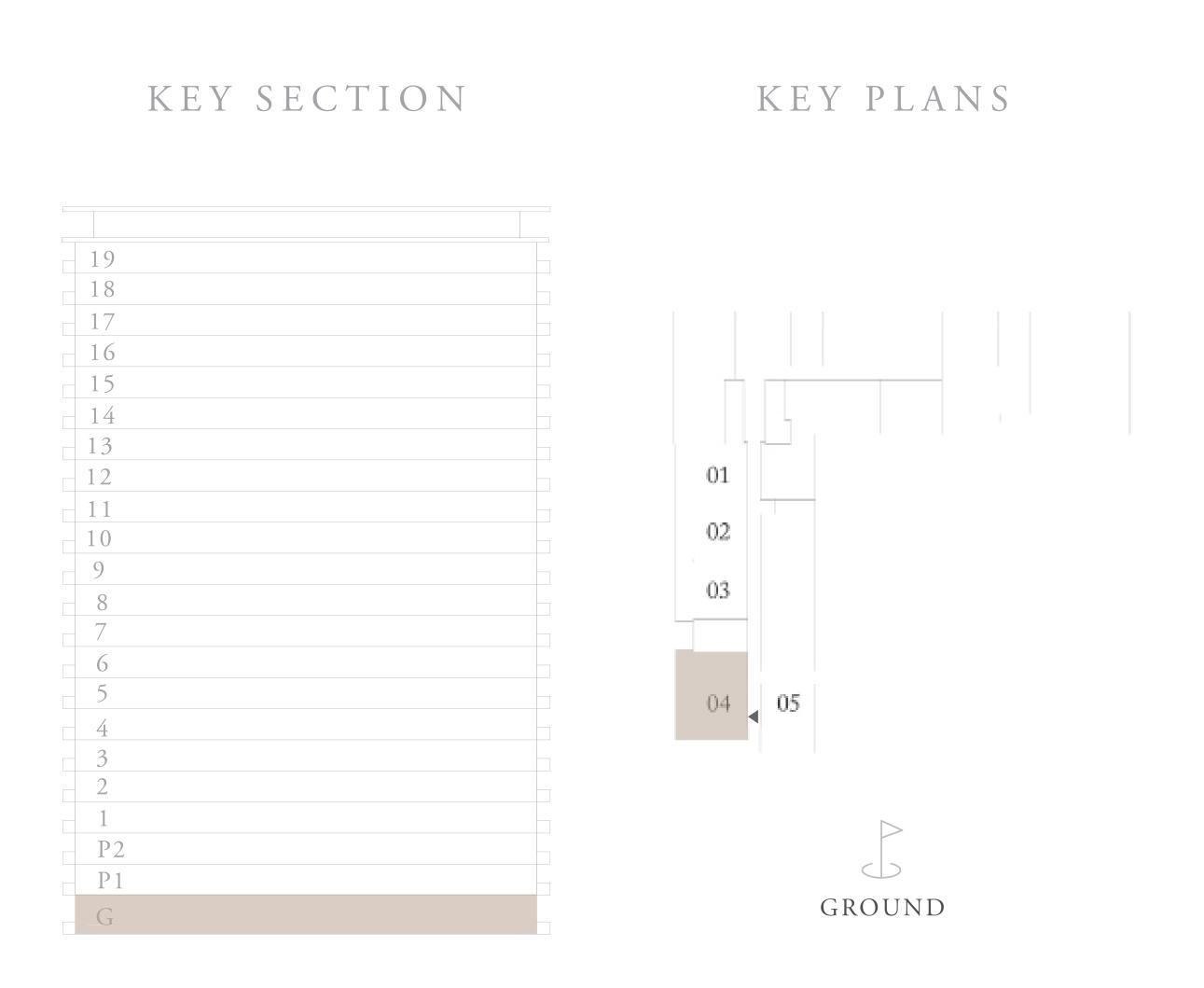




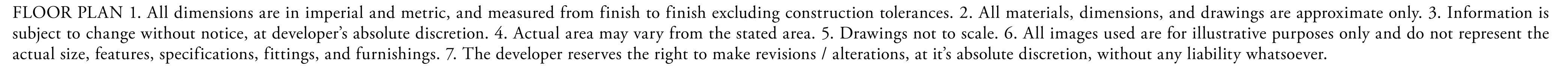
### BLOCK A 2 BEDROOM TYPE 1D

UNITS AG04

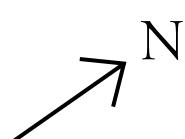
SUITE AREA	1,007.18 SQ.FT.	93.57 SQ.M.
BALCONY AREA	351.87 SQ.FT.	32.69 SQ.M.
TOTAL AREA	1,359.05 SQ.FT.	126.26 SQ.M.













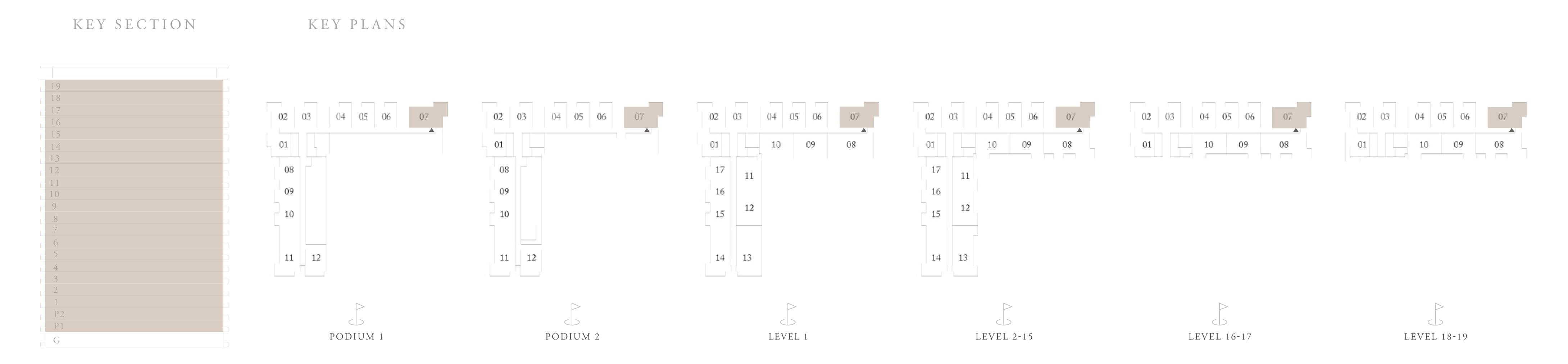
## BLOCK A 2 BEDROOM TYPE 2B

UNITS

AP107, AP207, A107, A207, A307, A407, A507, A607, A707, A807, A907, A1007, A1107, A1207, A1307, A1407, A1507, A1607, A1707, A1807, A1907

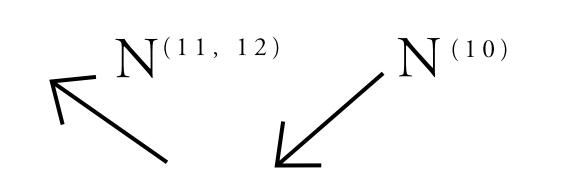
SUITE AREA	1,007.61 - 1,010.62 SQ.FT.	93.61 - 93.89 SQ.M.
BALCONY AREA	145.1 - 146.28 SQ.FT.	13.48 - 13.59 SQ.M.
TOTAL AREA	1,153.78 - 1,155.72 SQ.FT.	107.19 - 107.37 SQ.M.





FLOOR PLAN 1. All dimensions are in imperial and metric, and measured from finish to finish excluding construction tolerances. 2. All materials, dimensions, and drawings are approximate only. 3. Information is subject to change without notice, at developer's absolute discretion. 4. Actual area may vary from the stated area. 5. Drawings not to scale. 6. All images used are for illustrative purposes only and do not represent the actual size, features, specifications, fittings, and furnishings. 7. The developer reserves the right to make revisions / alterations, at it's absolute discretion, without any liability whatsoever.







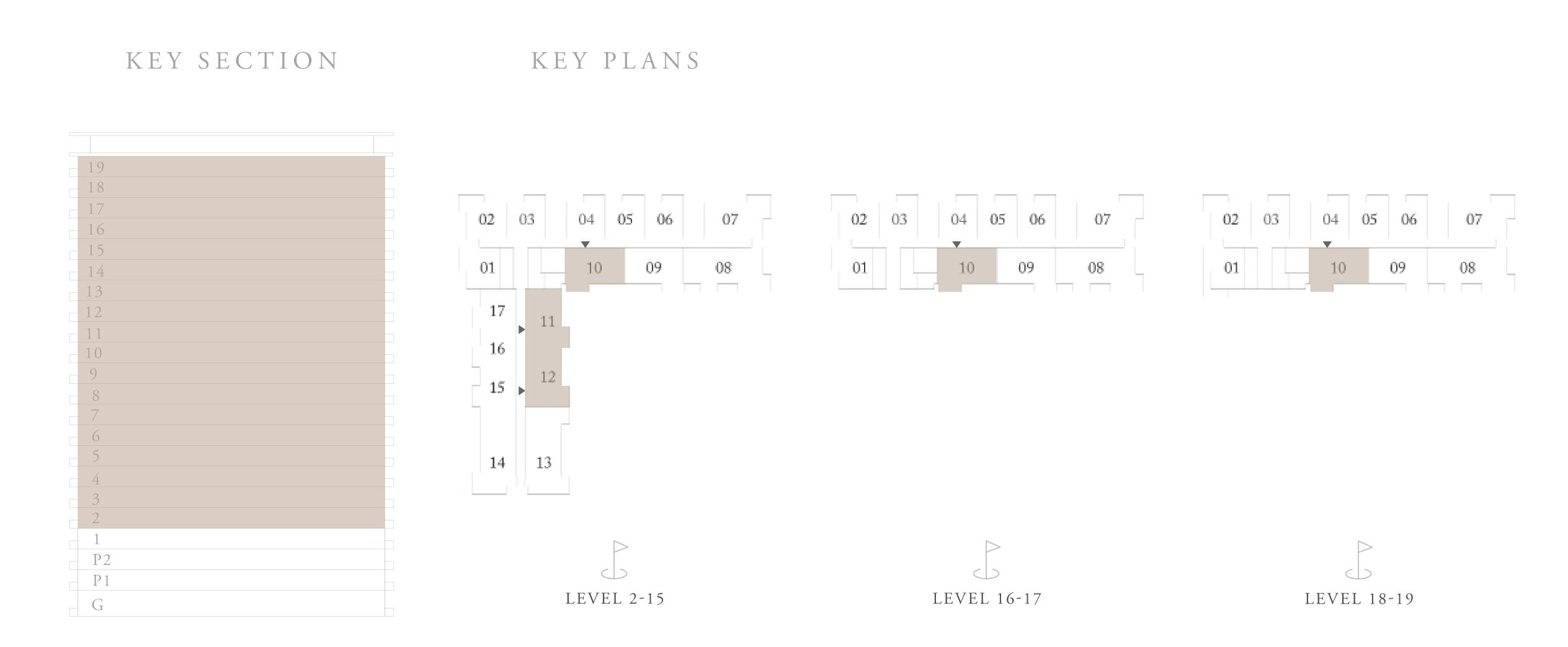
# BLOCK A 2 BEDROOM TYPE 3A

### UNITS

A210, A211, A212, A310, A311, A312, A410, A411, A412, A510, A511, A512, A610, A611, A612, A710, A711, A712, A810, A811, A812, A910, A911, A912, A1010, A1011, A1012, A1110, A1111, A1112, A1210, A1211, A1212, A1310, A1311, A1312, A1410, A1411, A1412, A1510, A1511, A1512, A1610, A1710, A1810, A1910

SUITE AREA	1,007.29 - 1,010.62 SQ.FT.	93.58 - 93.89 SQ.M.
BALCONY AREA	74.81 - 81.05 SQ.FT.	6.95 - 7.53 SQ.M.
TOTAL AREA	1,085.43 - 1,088.34 SQ.FT.	100.84 - 101.11 SQ.M.





FLOOR PLAN 1. All dimensions are in imperial and metric, and measured from finish to finish excluding construction tolerances. 2. All materials, dimensions, and drawings are approximate only. 3. Information is subject to change without notice, at developer's absolute discretion. 4. Actual area may vary from the stated area. 5. Drawings not to scale. 6. All images used are for illustrative purposes only and do not represent the actual size, features, specifications, fittings, and furnishings. 7. The developer reserves the right to make revisions / alterations, at it's absolute discretion, without any liability whatsoever.



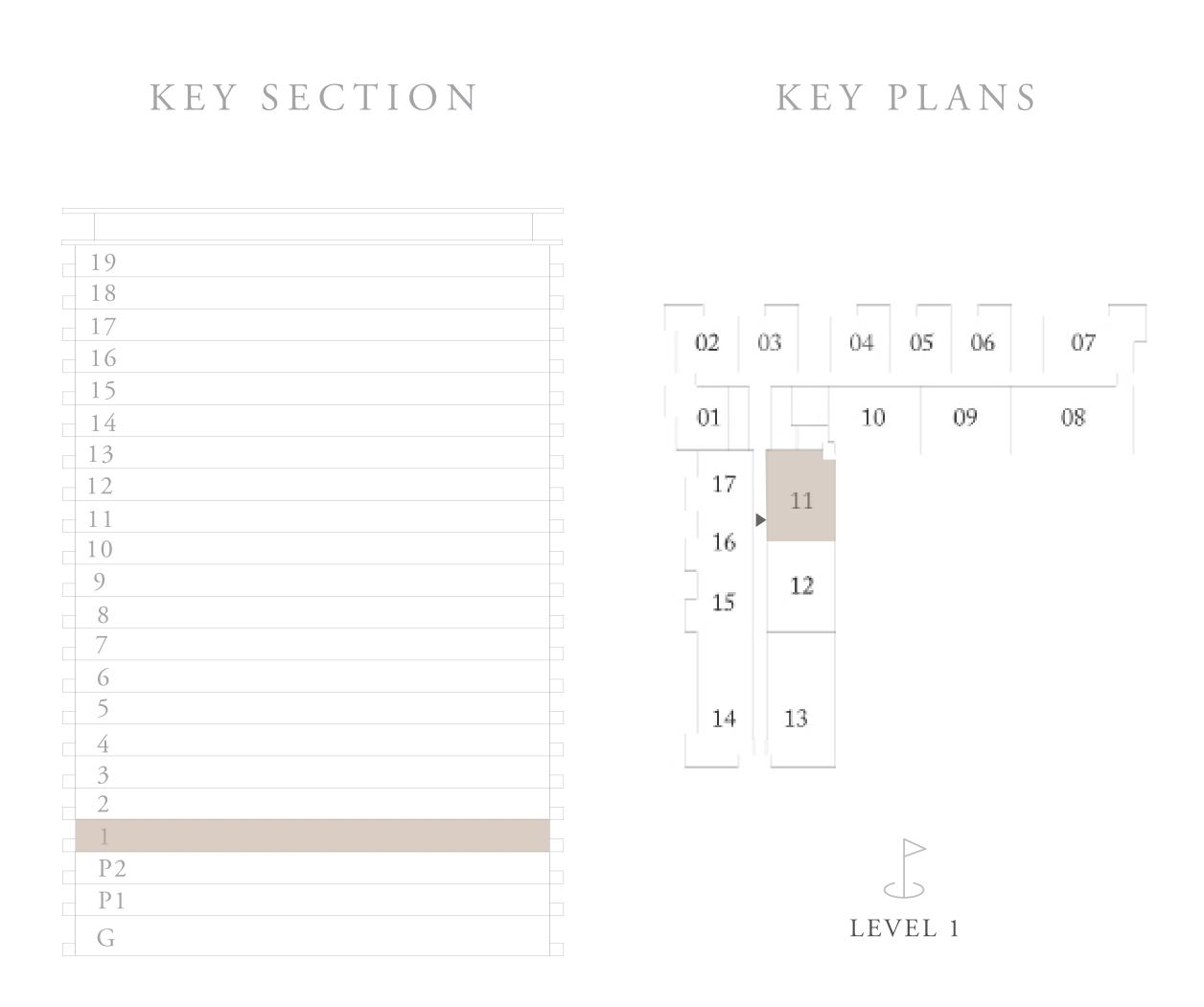


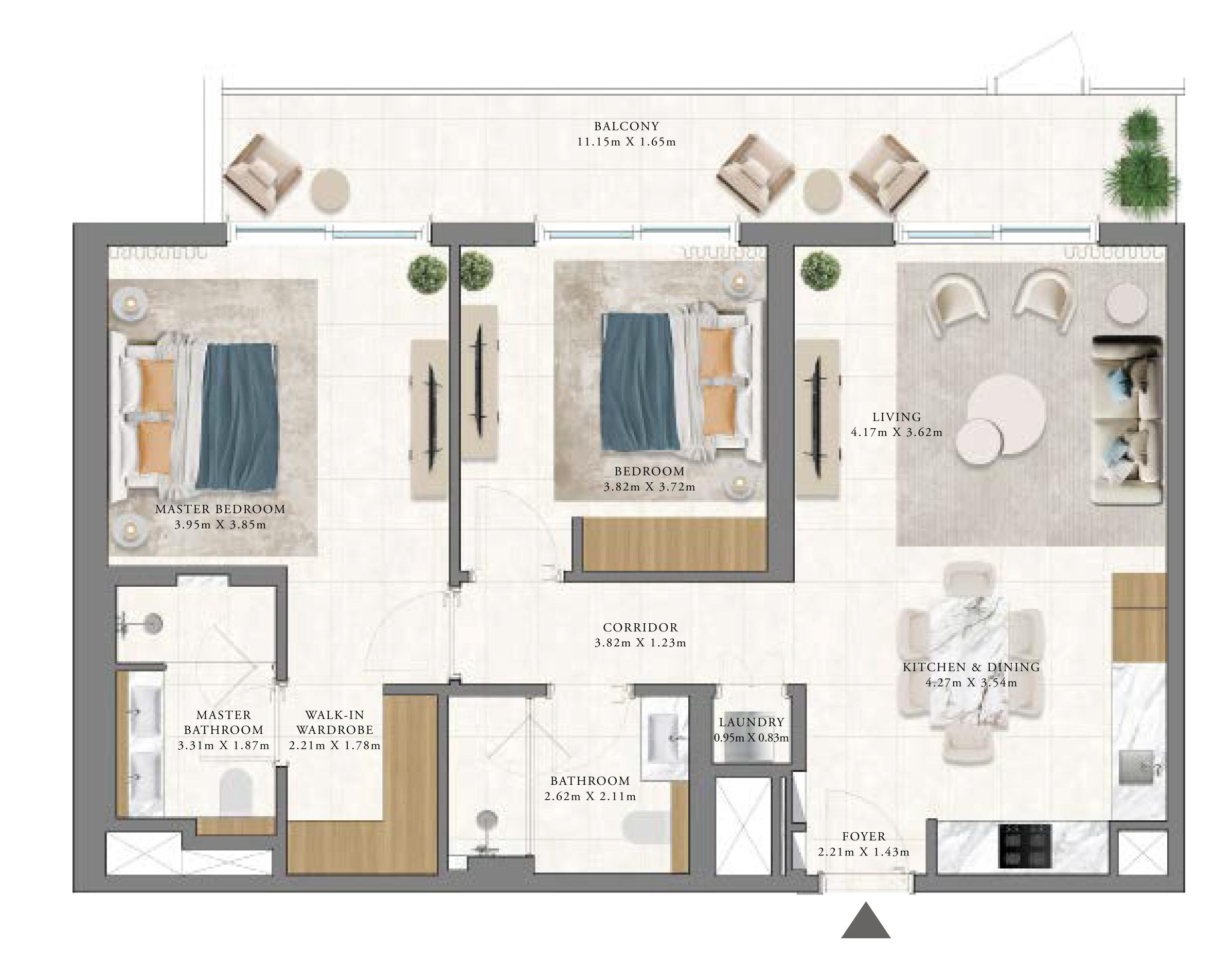


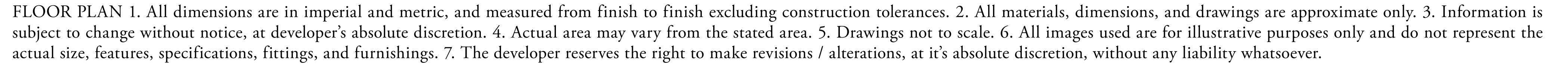
# BLOCK A 2 BEDROOM TYPE 3D

UNITS A111

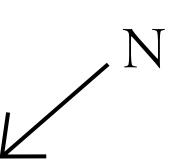
SUITE AREA	1,007.07 SQ.FT.	93.56 SQ.M.
BALCONY AREA	208.6 SQ.FT.	19.38 SQ.M.
TOTAL AREA	1,215.68 SQ.FT.	112.94 SQ.M.











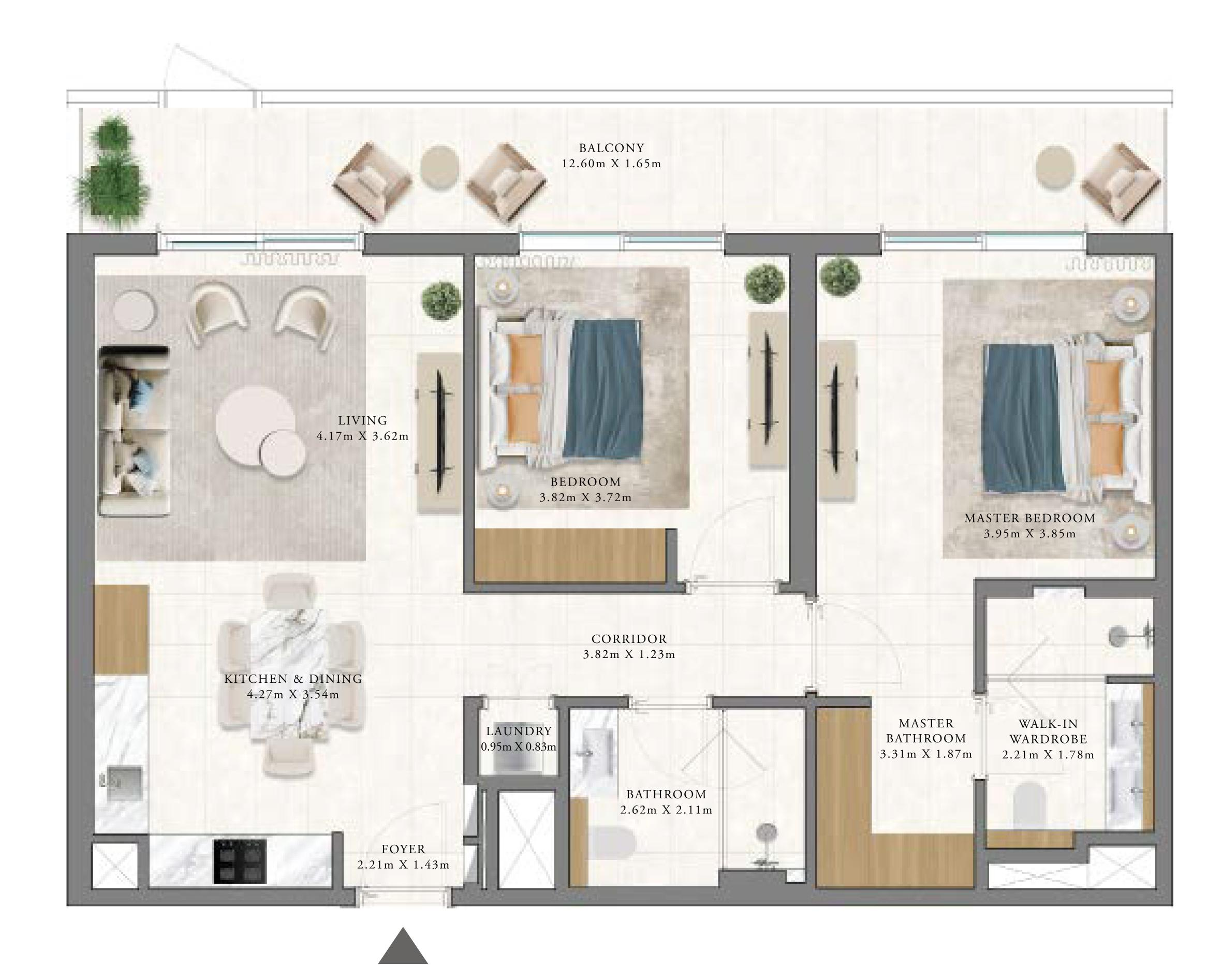


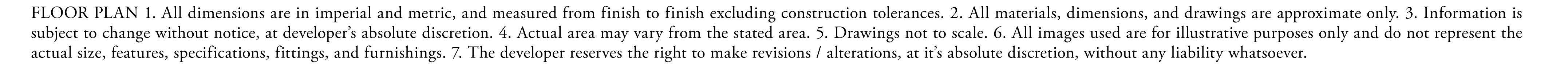
### BLOCK A 2 BEDROOM TYPE 3F

UNITS A109

SUITE AREA	1,007.18 SQ.FT.	93.57 SQ.M.
BALCONY AREA	216.79 SQ.FT.	20.14 SQ.M.
TOTAL AREA	1,223.96 SQ.FT.	113.71 SQ.M.

KEY SECTION	KEY PLANS	
19 18 17 16 15 14 13 12 11 10 9 8 7 6 5 4 3 2	02     03     04     05     06     07       01     10     09     08       17     11       16     12       15     12       14     13	
1		
P2 P1		
G	LEVEL 1	











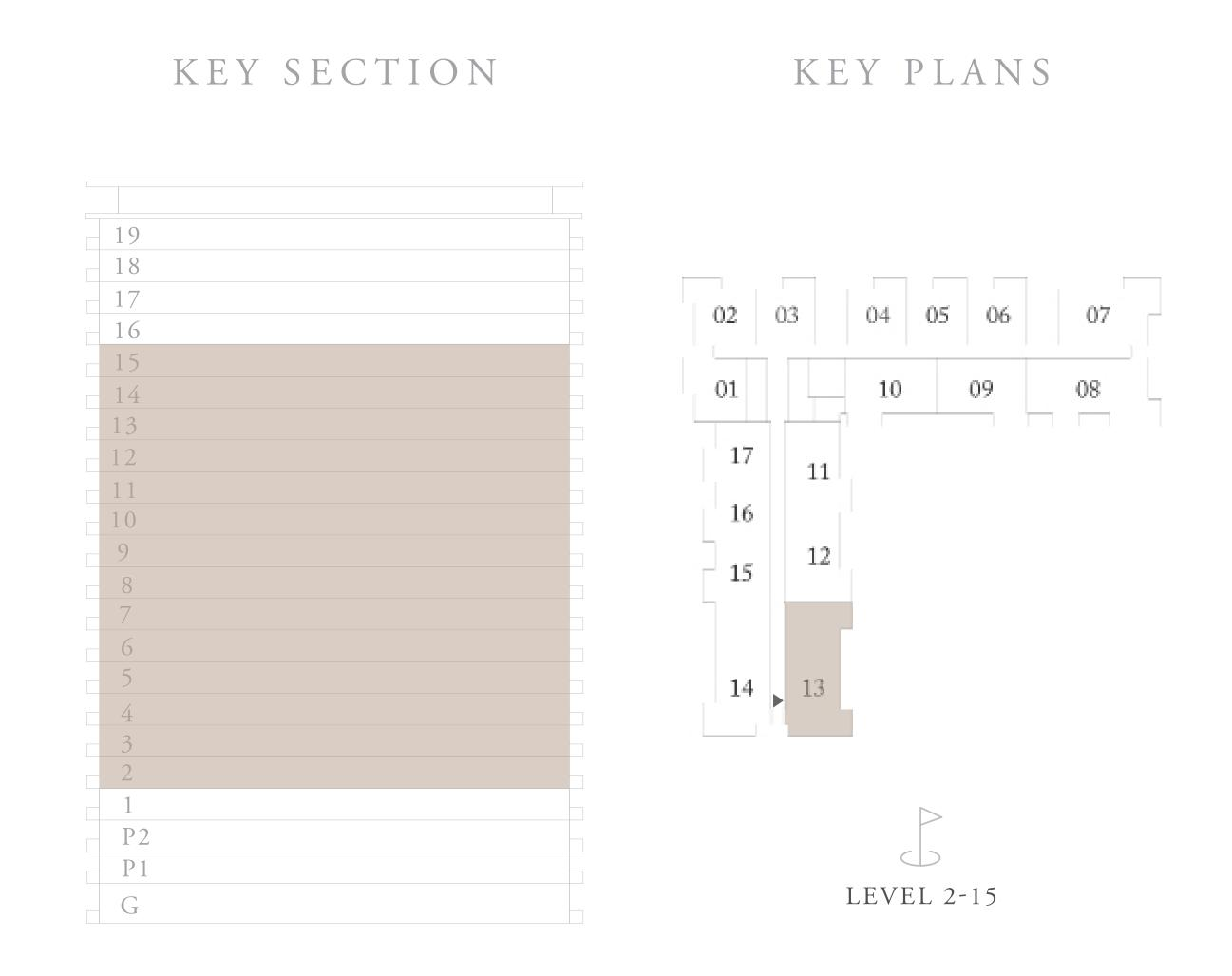
# BLOCK A 3 BEDROOM TYPE 1A

UNITS

A213, A313, A413, A513, A613, A713, A813, A913, A1013, A1113, A1213, A1313, A1413, A1513

SUITE AREA	1,356.68 SQ.FT.	126.04 SQ.M.
BALCONY AREA	239.17 SQ.FT.	22.22 SQ.M.
TOTAL AREA	1,595.86 SQ.FT.	148.26 SQ.M.





FLOOR PLAN 1. All dimensions are in imperial and metric, and measured from finish to finish excluding construction tolerances. 2. All materials, dimensions, and drawings are approximate only. 3. Information is subject to change without notice, at developer's absolute discretion. 4. Actual area may vary from the stated area. 5. Drawings not to scale. 6. All images used are for illustrative purposes only and do not represent the actual size, features, specifications, fittings, and furnishings. 7. The developer reserves the right to make revisions / alterations, at it's absolute discretion, without any liability whatsoever.





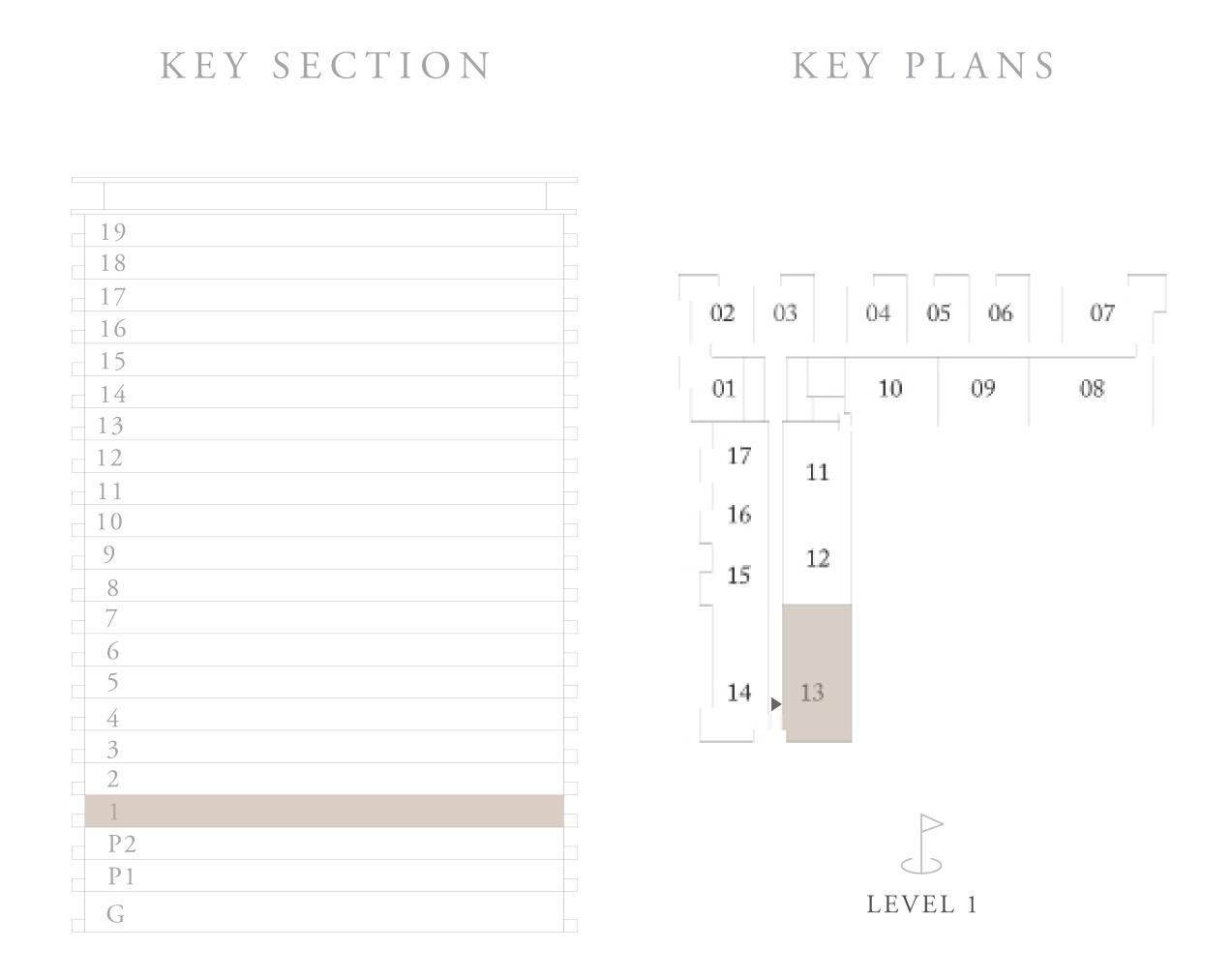


# BLOCK A 3 BEDROOM TYPE 1C

UNITS A113

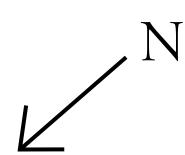
SUITE AREA	1,352.27 SQ.FT.	125.63 SQ.M.
BALCONY AREA	461.02 SQ.FT.	42.83 SQ.M.
TOTAL AREA	1,813.29 SQ.FT.	168.46 SQ.M.

	BALCONY 18.40m X 1.65m	
JUNEOUS CONTROL OF THE PROPERTY OF THE PROPERT	BEDROOM BEDROOM	BALCONY
MASTER BEDROOM 3.88m X 3.35m	3.75 m X 3.40 m  LAUNDRY 0.95 m X 0.83 m	LIVING/DINING 5.43m X 4.29m
MASTER WALK-IN	CORRIDOR 6.33m X 1.23m	
BATHROOM 2.83m X 1.90m WARDROBE 2.18m X 1.83m	MAID'S BATHROOM 1.63m X 1.49m MAID'S ROOM 2.66m X 2.18m POWDER RO 2.18m X 2.15m 2.18m X 1.6	KITCHEN 4.27 m X 3.54 m OM 7 m FOYER 2.28 m X 1.30 m



FLOOR PLAN 1. All dimensions are in imperial and metric, and measured from finish to finish excluding construction tolerances. 2. All materials, dimensions, and drawings are approximate only. 3. Information is subject to change without notice, at developer's absolute discretion. 4. Actual area may vary from the stated area. 5. Drawings not to scale. 6. All images used are for illustrative purposes only and do not represent the actual size, features, specifications, fittings, and furnishings. 7. The developer reserves the right to make revisions / alterations, at it's absolute discretion, without any liability whatsoever.





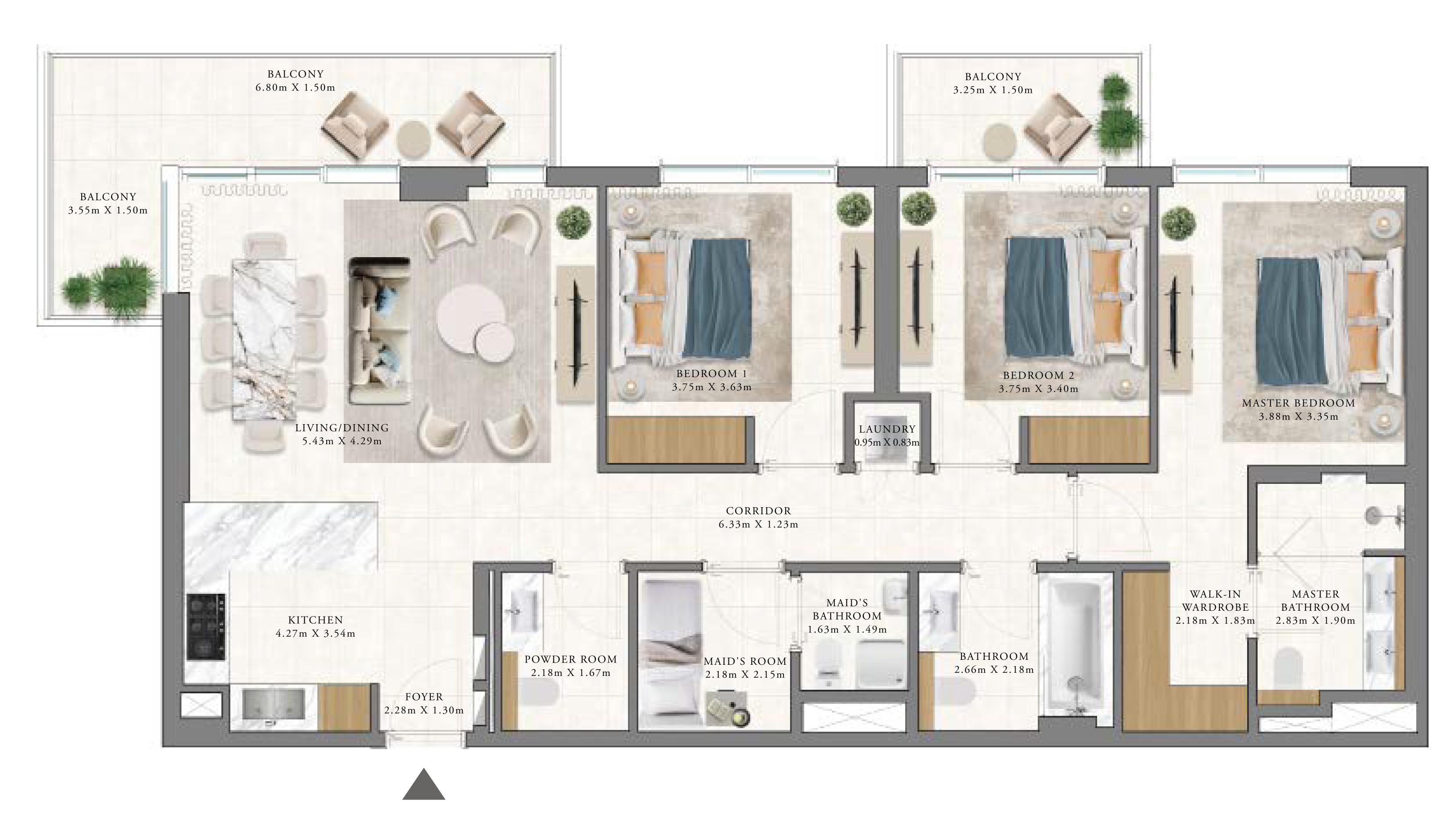


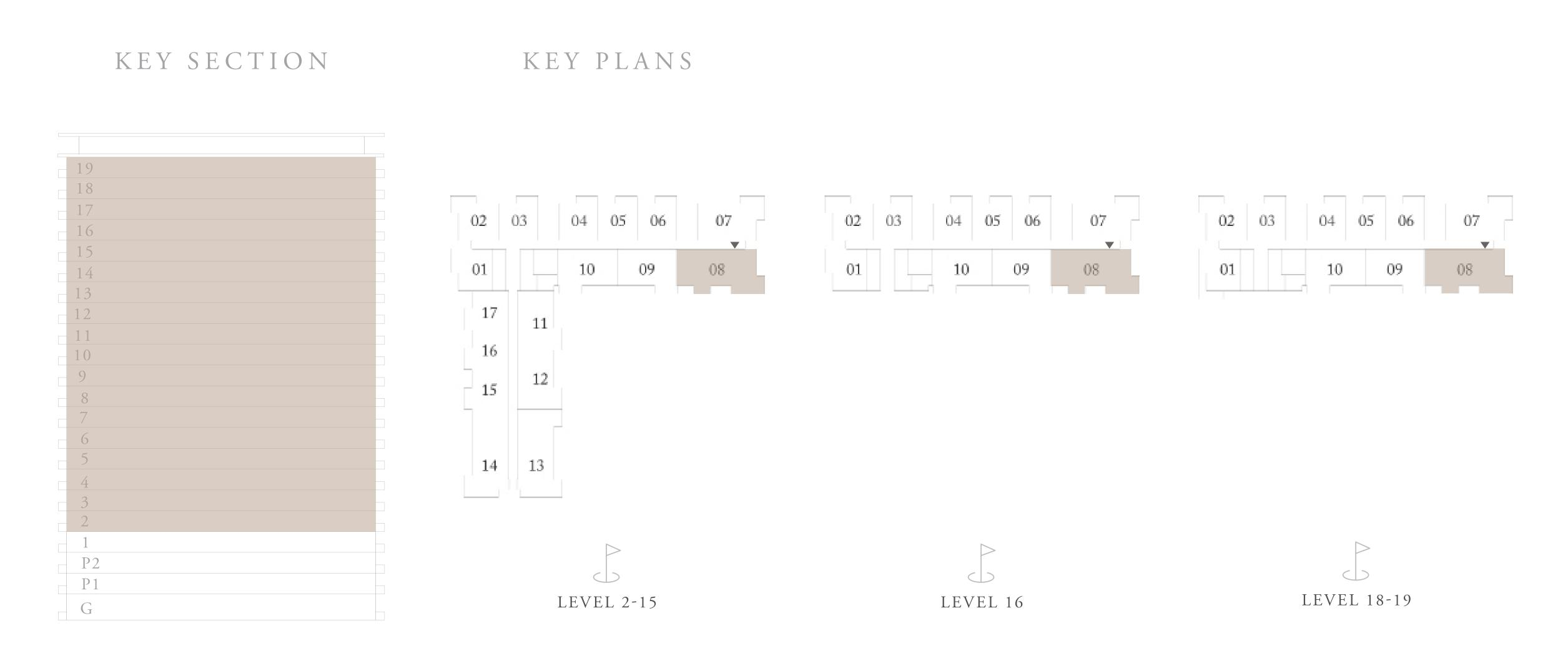
# BLOCK A 3 BEDROOM TYPE 2A

UNITS

A208, A308, A408, A508, A608, A708, A808, A908, A1008, A1108, A1208, A1308, A1408, A1508, A1608, A1708, A1808, A1908

SUITE AREA	1,353.02 SQ.FT.	125.7 SQ.M.
BALCONY AREA	204.94 SQ.FT.	19.04 SQ.M.
TOTAL AREA	1,557.97 SQ.FT.	144.74 SQ.M.





FLOOR PLAN 1. All dimensions are in imperial and metric, and measured from finish to finish excluding construction tolerances. 2. All materials, dimensions, and drawings are approximate only. 3. Information is subject to change without notice, at developer's absolute discretion. 4. Actual area may vary from the stated area. 5. Drawings not to scale. 6. All images used are for illustrative purposes only and do not represent the actual size, features, specifications, fittings, and furnishings. 7. The developer reserves the right to make revisions / alterations, at it's absolute discretion, without any liability whatsoever.

